E-book

Sage Construction and Real Estate Software Selection Guide

What to consider before you buy.

Buying software to run your construction or real estate business is one of the most important investments you'll make. If handled properly, your purchase can pave the way for improved resource utilization, stronger decisions, better client service, and increased profits.

Making the right buying decision requires careful evaluation to find a solution that will fit your company for the long haul. To help, we've outlined five essential criteria you should consider before signing on the dotted line.





Table of Contents

Things to consider	Page 3
Fit and function	Page 3
Usability and adoption	Page 4
Price and budget	Page 5
Implementation and training	Page 6
Publisher commitment	Page 7
Sage CRE products	Page 8
Say hello to Sage	Page 8
Sage Intacct Construction	Page 9



Sage 300 Construction and Real Estate	Page 9
Sage 100 Contractor	Page 9
Sage Estimating	Page 9
Sage CRE channels	Page 10
Where can you buy?	Page 10
Training	Page 11
What training and support is available?	Page 11
Conclusion	Page 12
Let's talk	Page 12

Things to consider Fit and function

First things first. Start by documenting your business needs and requirements. Next, determine what's holding your company back today. Where are the bottlenecks and breakdowns? Make sure to consider all angles—including process workflow, analytics, operations, mobility, accounting, procurement, client experience, etc. Identify the financial impact that these shortcomings are having on your company. Rank them in order of importance.

Be transparent throughout the process, and include all stakeholders in these discussions. Invite end users, executives, financial decision makers, and IT personnel to the table. Pay close attention to topics like usability, product scalability (to support more users and revenue), and the software's ability to sync with other products you're using today or might use in the future.







3

Ask the right questions:

- What are the current issues?
- What do I need the new software to do?
- Who will use it most and for what?
- Where will it be used?
- What systems need to be integrated?
- Can it help me eliminate the need for other applications?
- What data and information needs to be collected?
- Is there room for growth?
- Does the software require customization?

Usability and adoption

How easy or difficult software is to use will have a direct impact on whether your workers adopt it. The software's interface should be intuitive and fast. Employees—especially digital natives who've grown up with technology—are accustomed to pleasing consumer experiences across Facebook, Uber, and Spotify. They bring similar expectations to the workplace.

Make sure to involve people who will be using the software daily to attend publisher meetings. Encourage flexibility and open mindedness, as employees may be skeptical and unwilling to let go of comfortable modes of action.

Ask the right questions:

- Is the software easy to learn and use?
- Will I have to jump around between multiple windows and systems?
- Does the product have good peer reviews and testimonials?





Price and budget

Once you've established a list of the features that are most important to you, it's time to determine your budget. Keep in mind the problems that you're facing with your current software and pencil out what those problems are costing you on a recurring basis.

Consider costs beyond the sticker price. Evaluate the full spectrum including implementation, support, maintenance, hosting, upgrade fees, and training. Any required process changes should also be considered but recognize that just because you've been doing something the same way for many years, doesn't mean it's the best way.


Ask the right questions:

- Will I need to buy other applications to fill in capability gaps?
- Are there implementation costs?
- Are there support and maintenance costs?
- What about training?
- Will there be integration costs?
- Are there per user costs?

Sage







5

Implementation and training

Just like any construction project, your software implementation should follow a well-thought-out plan, complete with a schedule. As you evaluate software publishers, consider whether they have regional consultants available to guide your personnel through the sequence of events and training that need to occur for the new system to be implemented successfully.

During this transition, your employees will be learning a new system while at the same time maintaining their current system and day-to-day activities. With the right guidance, this does not have to be a major disruption to your business.

Ask the right questions:

- How long will it take to implement?
- Will I need to invest in additional infrastructure?
- Will I receive help or am I on my own?
- What training is available?

Sage



SAGE CONSTRUCTION AND REAL ESTATE: SOFTWARE SELECTION GUIDE



Publisher commitment

When you buy construction software, it's not just an investment in the product itself. Your purchase also connects you to the software publisher for years to come. As you evaluate products, verify the publisher is reputable and has your back.

A strong software package will typically have a large user base. Why? Because solutions that have large user communities typically have built-in functionality based on feedback provided by users over a long period of time.

Ask the right questions:

- How frequently does the software publisher make enhancements to their product?
- What would happen if they acquired no new customers for a year?
- Does the publisher have customers similar to you?
- How large is their customer base?
- How innovative is the solution, compared to others on the market?
- What are the software publisher's support hours?

Sage



Sage CRE products
 Say hello to
 Sage

If you're responsible for purchasing software for your construction company, consider Sage. We've been in the construction field for over four decades, and it shows. Here are some fun facts about us.

- Serving the technology needs of the construction industry for more than 50 years
- Our software is used to manage 500,000 jobs, 7 million subcontracts, and 622,000 rental units each year
- 50,000 customers, with two new customers per hour









8

Our construction Solutions





Sage Intacct Construction

The first native-cloud financial management solution for the construction industry brings together the most trusted names in cloud accounting and construction software, Sage Intacct and Sage Timberline.

Sage 300 Construction and Real Estate


Ideally suited for larger companies, the solution is the market leader in end-to-end construction and property management software. Includes mobile solutions that improve field and office collaboration.

Sage 100 Contractor

An ideal step-up for growing, mid-sized companies using Excel or other generic software packages, providing easy access to job cost and project management information.

Sage Estimating

Our best-of-breed estimating solution integrates with eTakeoff Bridge, Dimension, and AutoDesk Navisworks to speed up the takeoff and simplify building bids with 2D and 3D content.



Sage CRE channels Where can you buy?

We sell our products exclusively through our network of value-added, locally-based, independent partners, rather than mass merchants. We owe much of our success to this arrangement, as well as to the quality and dedication of the partners who represent our software. What advantages do our partners provide to you? For starters:

- All our partners have extensive experience in the construction industry (i.e. they speak your language).
- They can offer fast, professional, local service if the need arises.
- They will help match your business with a solution that best addresses your business issues.
- They can provide on-going consultation and value-added services (implementation, customization, training, etc.).
- They enable you to support a local business.





To find a value-added partner: Call: 877-437-7765

Web address: www.sage.com/en-us/sage-construction Email: cresales@sage.com

Training What training and support is available?





Sage training covers a broad range of topics to ensure your workforce gets up and running quickly with maximum productivity. Courses are available in three formats:

- Anytime Learning: Pre-recorded, online training that can be viewed 24/7
- Realtime Learning: Live, online, in virtual classroom environment
- Replay Learning: Recordings of previous live online classes that can be watched anytime


Training covers topics including:

- Construction accounting and job costing
- Contracts and billing
- Estimating fundamentals
- Project management
- Purchasing and inventory
- Service receivables and service management
- Custom report and form design, including Crystal Reports financial statement design
- Year-end procedures

Technical Support

Sage offers a variety of support plans that can be tailored to meet the specific needs of a company. Services include: phone and chat support with a support representative, online access to Knowledgebase, and peer-to-peer community.







Let's talk www.sage.com/en-us/ sage-construction cresales@sage.com 877-437-7765



©2023 The Sage Group plc or its licensors. Sage, Sage logos, Sage product and service names mentioned herein are the trademarks of The Sage Group plc or its licensors. All other trademarks are the property of their respective owners.

